ESA Eastern Branch Meeting March 15th, 2015

The spatial behavior of the brown marmorated stink bug (*Halyomorpha halys*) in peach trees

John Cambridge George Hamilton Rutgers University



Insect movement on different scales



Insect movement on different scales • Regional

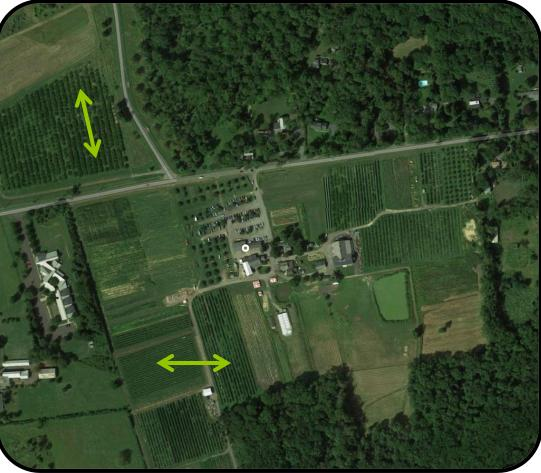




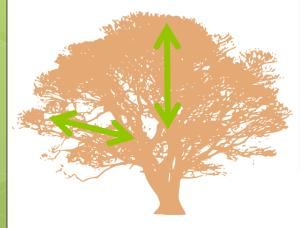
o Landscape



Landscape Plant to plant



Landscape
Plant to plant
Within plant








• Microclimate





Apple blossom weevil (Anthonomus pomorum) Linnaeus



MicroclimateReproduction







Lesser Peachtree Borer (Synanthedon pictipes) Grote and Robinson



Microclimate
Reproduction
Feeding





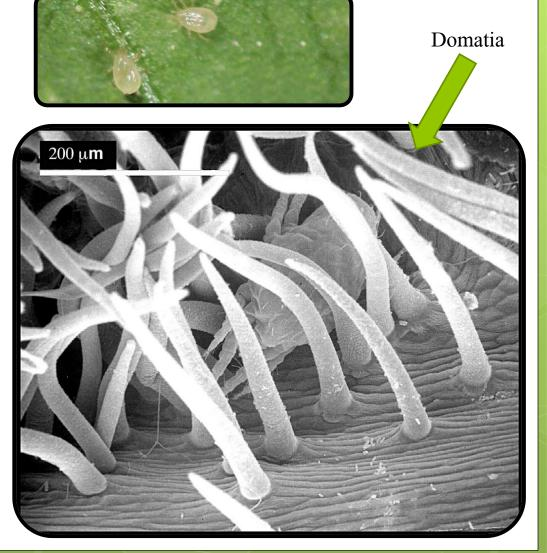


Green Peach Aphid (*Myzus persicae*) Sulzer



(Amblyseius andersoni) Chant

- Microclimate
- Reproduction
- **o** Feeding
- Protection







(Lepyronia quadrangularis) Say



Meadow Froghopper (Philaenus spumarius) Linnaeus

- Microclimate
- **o** Reproduction
- Feeding
- Protection



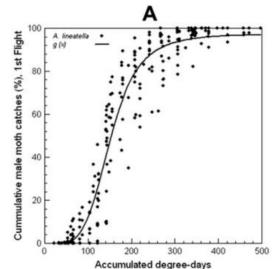
• Inter/intra specific competition

Temporal factors



Generalized model for describing the cumulative catches for the first-flight of *A*. *lineatella* male moth.

Figure from Damos & Savopoulou-Soultani, (2010)



Summer Fruit Tortrix (*Adoxophyes orana*) Fischer von Röslerstamm

Oriental Fruit Moth

(*Grapholita molesta*) Busck



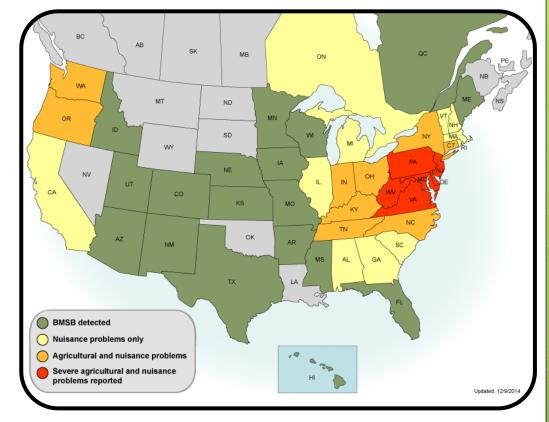


Peach Twig Borer (*Anarsia lineatella*) Zeller

Halyomorpha halys Stål (BMSB)

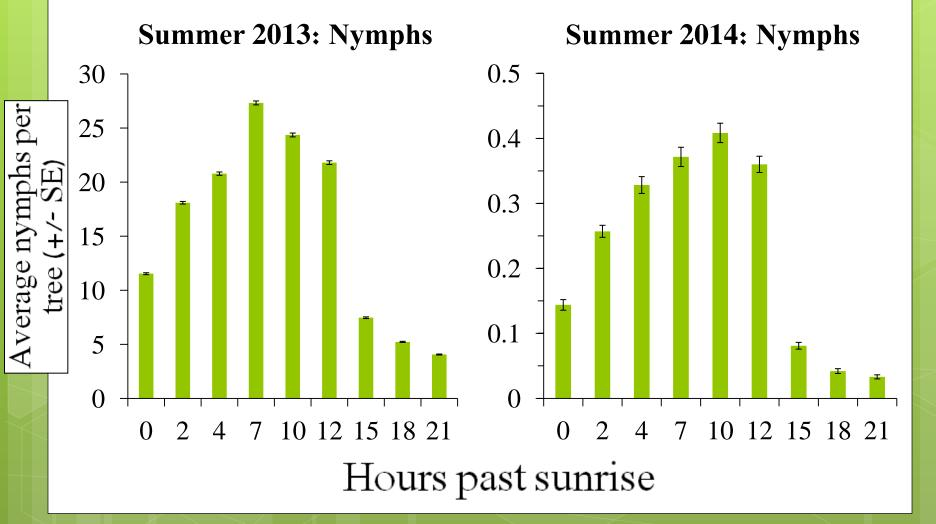






Leskey, T. (2014, 12 09). *Where is bmsb?*. Retrieved from http://www.stopbmsb.org/where-is-bmsb/

Change in observed abundance over time



Research Topic: Average position by time of day

Objective: To characterize the position of BMSB within a peach tree over the course of a 24 hour period.









Study Design: In-tree movement



- Six minute visual counts were used as the method of detection.
- Data were collected once a week from June through August at 0, 2, 4, 7, 10, 12, 15, 18, and 21 hours past sunrise.
- Nymphs were marked with fluorescent powder when they were spotted.

Study Design: In-tree movement



- Black light flashlights were used to confirm previous marking.
- At night, 6 minute counts were broken into 4 minutes with one the UV flashlight followed by 2 minutes with that in addition to a white head lamp.

Study Design: In-tree movement



- Data were collected on:
 - If individuals were previously observed
 - Life stage
 - Surface observed on
 - Height observed at
- Other metrics were collected but will not be reported on in this talk.

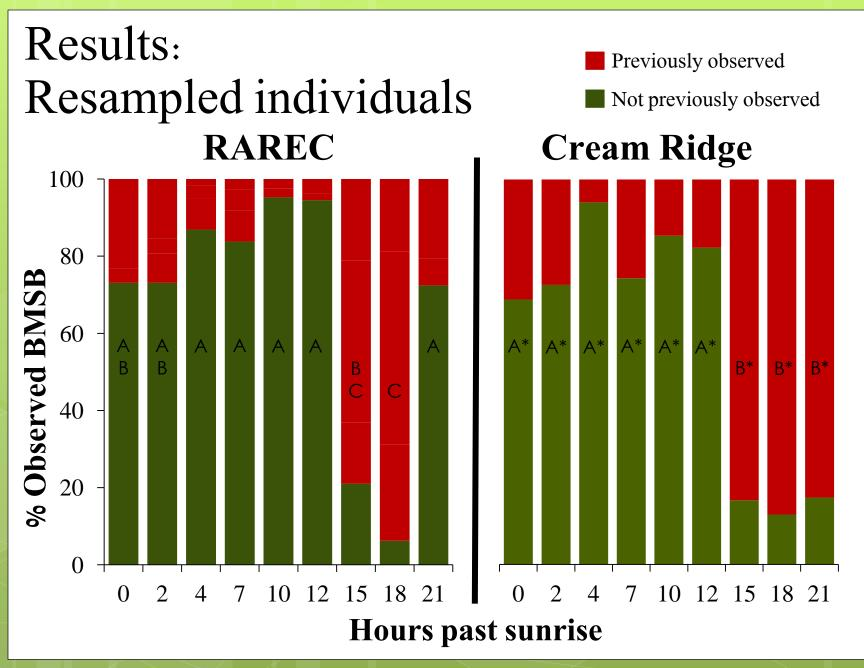
Study Sites

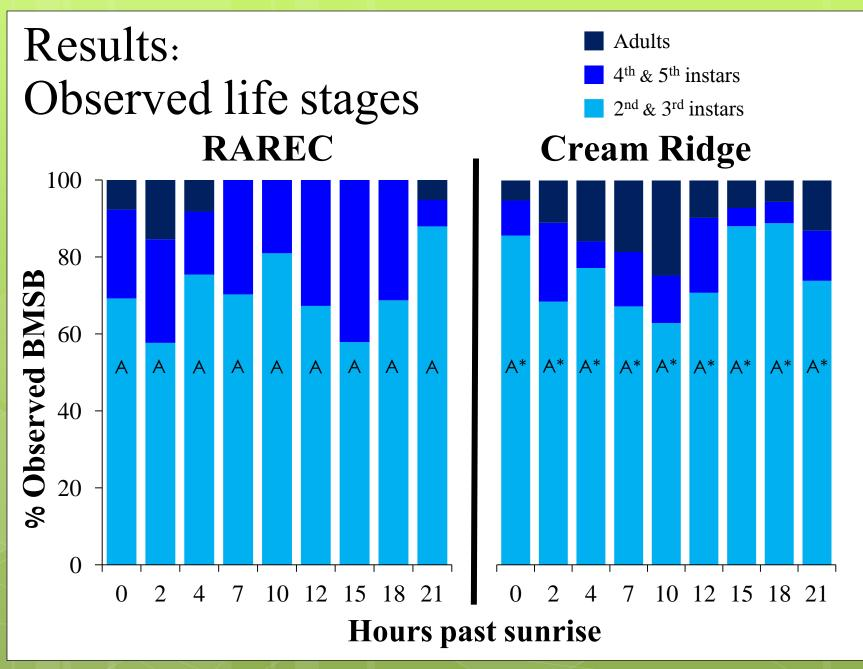
Rutgers Agricultural Research and Extension Center

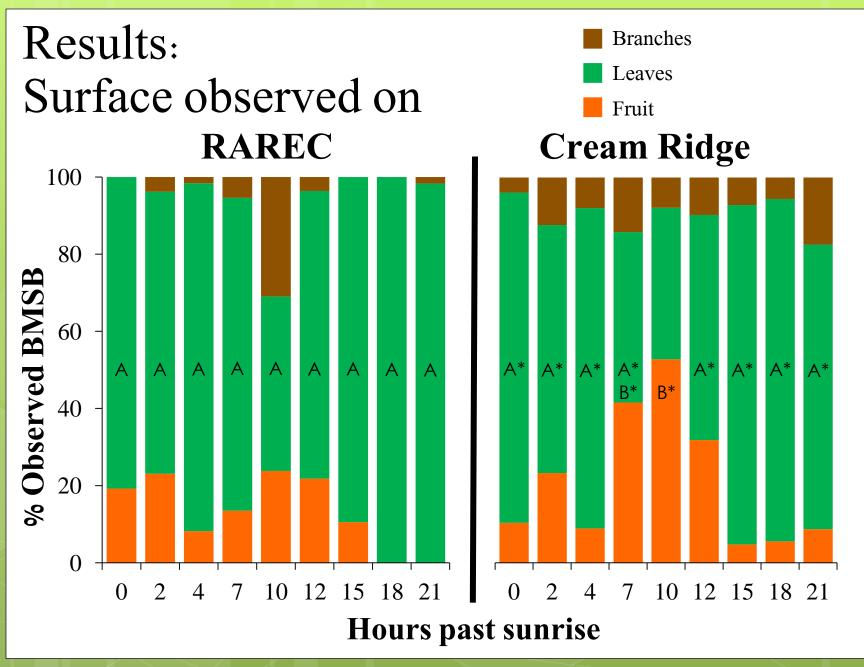


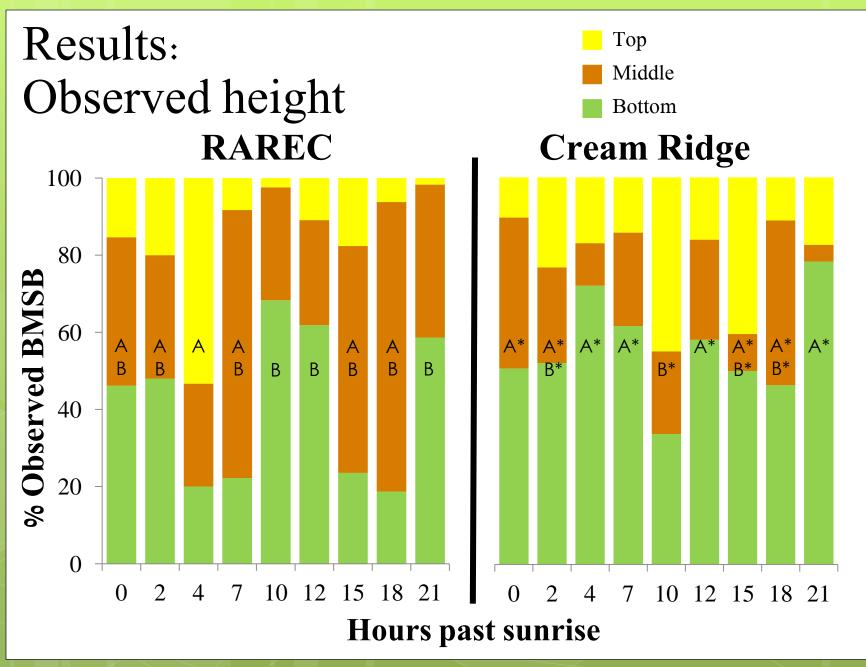
Rutgers Fruit and Ornamental Research Extension Center











Conclusions

- BMSB observed during the day had generally not been observed before.
- 2nd and 3rd instars are the most commonly observed instars at all times of the day.
- BMSB are most often found on peach leaves
 Exception at midday?



- The average height of observed BMSB on a peach tree is slightly below the tree middle
 - Exception at mid-day?
- A larger sample size is needed to properly investigate these behavioral patterns.


Acknowledgments

Funding From:

- North Eastern SARE for 2014
- SCRI 2014

Invaluable guidance from:

- Dr. George Hamilton
- Dr. Mark Robson
- Dr. Anne Nielsen
- Dr. Tracy Leskey
- Dr. Dan Ward





Sustainable Agriculture Research & Education

- A special thanks to:
 - The Rutgers Fruit and Ornamental Research Extension Center staff
 - The Rutgers Agricultural Research and Extension Center staff

Nothing would have been possible without:

- Mario Hernandez
- Jeff Geist
- Allison Payenski
- Chris Alessi

- Celena Ali
- Riaz Aziz
- Neil Chiclayo
- Gourab Das
- Angela Lu

- Marryam Masood
- Raynee Morris
- Deepti Sailam
- Daniel Sanchez
- Jaswin Singh

- Not Pictured
- Kanan Sharma
- Monica Sinha
- David Kim

References Cited

- Mazzi, D. & Dorn, S. (2012). Movement of insect pests in agricultural landscapes. *Annals of applied biology*.
- Damos, P. T., & Savopoulou-Soultani, M. (2010). Development and statistical evaluation of models in forecasting moth phenology of major lepidopterous peach pest complex for Integrated Pest Management programs. *Crop protection*, 29(10), 1190-1199.
- Leskey, T. C., & Hogmire, H. W. (2005). Monitoring stink bugs (Hemiptera: Pentatomidae) in mid-Atlantic apple and peach orchards. *Journal of economic entomology*, 98(1), 143-153.
- Hausmann, C., Samietz, J., & Dorn, S. (2004). Monitoring the dynamics of orchard colonization by Anthonomus pomorum in spring. *Entomologia experimentalis et applicata*, *110*(3), 207-216.
- Cottrell, T. E., Fuest, J., & Horton, D. L. (2008). Influence of Prunus spp., peach cultivars, and bark damage on oviposition choices by the lesser peachtree borer (Lepidoptera: Sesiidae). *Environmental entomology*, *37*(6), 1508-1513.
- Emden, H. F. V., Eastop, V. F., Hughes, R. D., & Way, M. J. (1969). The ecology of Myzus persicae. *Annual Review of Entomology*, 14(1), 197-270.
- Norton, A. P., English-Loeb, G., & Belden, E. (2001). Host plant manipulation of natural enemies: leaf domatia protect beneficial mites from insect predators. *Oecologia*, *126*(4), 535-542.
- McEvoy, P. B. (1986). Niche partitioning in spittlebugs (Homoptera: Cercopidae) sharing shelters on host plants. *Ecology*, 465-478.





Questions?

Thank you!





