University of Massachusetts - Amherst ScholarWorks@UMass Amherst

Cranberry Station Extension meetings

Cranberry Station Outreach and Public Service Activities

2016

Tile Drainage in Massachusetts Cranberry Production '

Carolyn J. DeMoranville UMass Amherst, carolynd@umass.edu

Peter Jeranyama peterj@umass.edu

Casey Kennedy casecasey.kennedy@ars.usda.gov

Nick Alverson

Follow this and additional works at: http://scholarworks.umass.edu/cranberry_extension



Part of the Horticulture Commons

DeMoranville, Carolyn J.; Jeranyama, Peter; Kennedy, Casey; and Alverson, Nick, "Tile Drainage in Massachusetts Cranberry Production" (2016). Cranberry Station Extension meetings. Paper 215. http://scholarworks.umass.edu/cranberry_extension/215

This Article is brought to you for free and open access by the Cranberry Station Outreach and Public Service Activities at ScholarWorks@UMass Amherst. It has been accepted for inclusion in Cranberry Station Extension meetings by an authorized administrator of ScholarWorks@UMass Amherst. For more information, please contact scholarworks@library.umass.edu.

Tile drainage in Massachusetts cranberry production

Carolyn DeMoranville, Peter Jeranyama, Casey Kennedy, and Nick Alverson

- Funded by Northeast SARE
- Looked at spacing: horizontal and vertical (depth)
- Looked at functionality



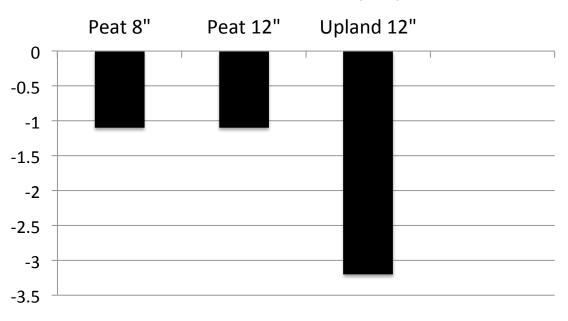
Tile Drainage Study - spacing

Tile Spacing, feet	# of vegetative uprights ft ⁻²	# of upright with 1 berry ft ⁻²	# of uprights ≥ 1 berry ft ⁻²	Yield (BBL)
15	36	7	20	270
20	50	11	28	339
25	55	12	24	307
		<u>Contrasts</u>		
15 vs. 20	NS	**	*	*
15 vs.25	*	**	NS	NS
20 vs. 25	NS	NS	NS	NS

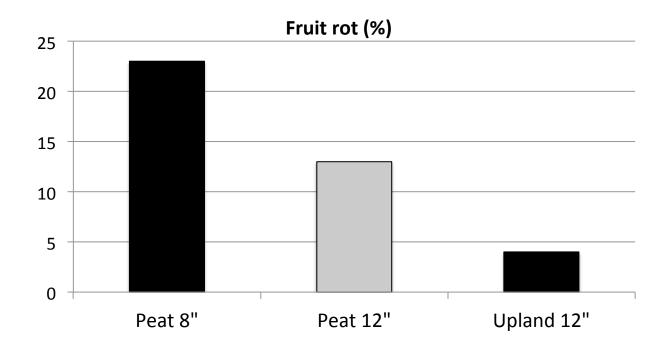


Tile depth study

Soil tension (kPa)

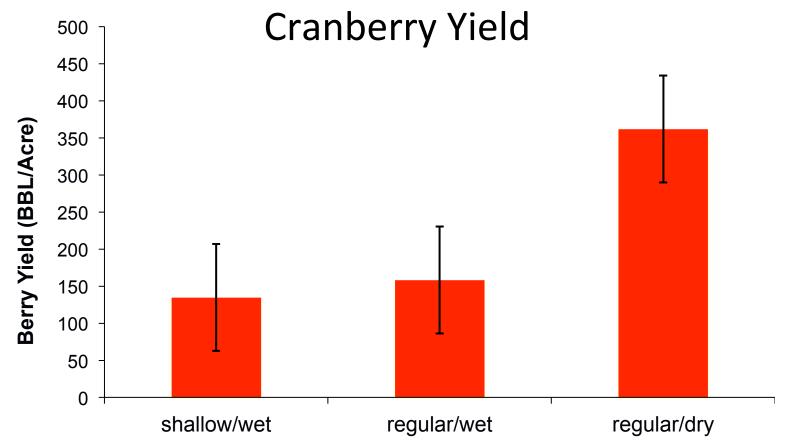


Tile depth/drainage – Fruit Rot

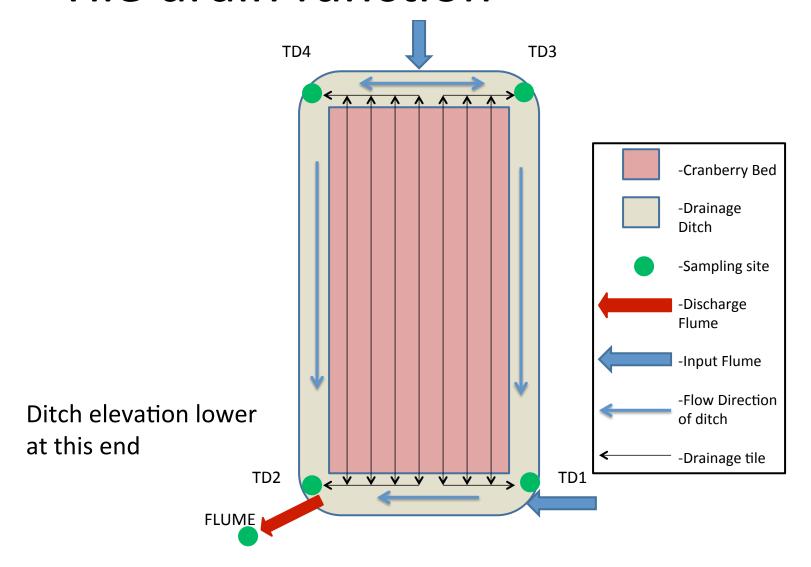


Depth matters but so does subsoil base

Soil Tension and Tile Drainage Depth Effects on



Tile drain function



Case study – the work of graduate student Nick Alverson



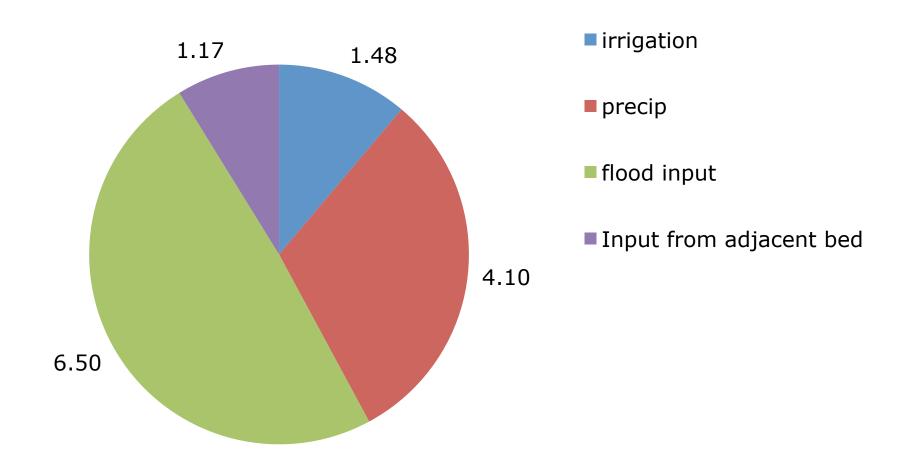


Depth: 18 in. sloping to

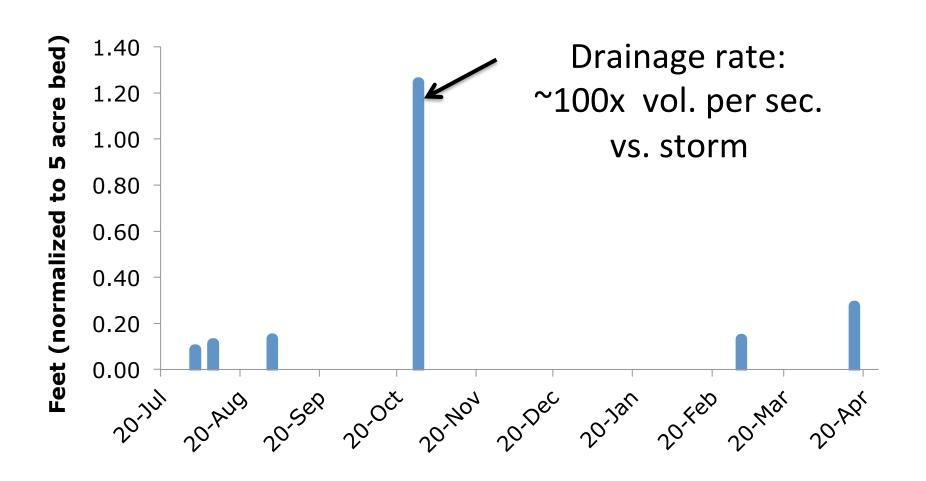
2 ft.

Width: 25 ft.

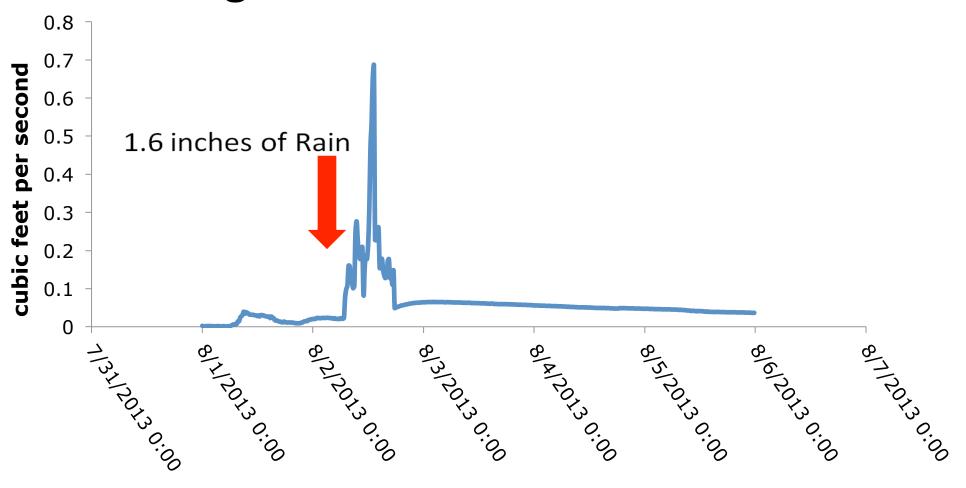
Hydrologic Inputs – inches of water



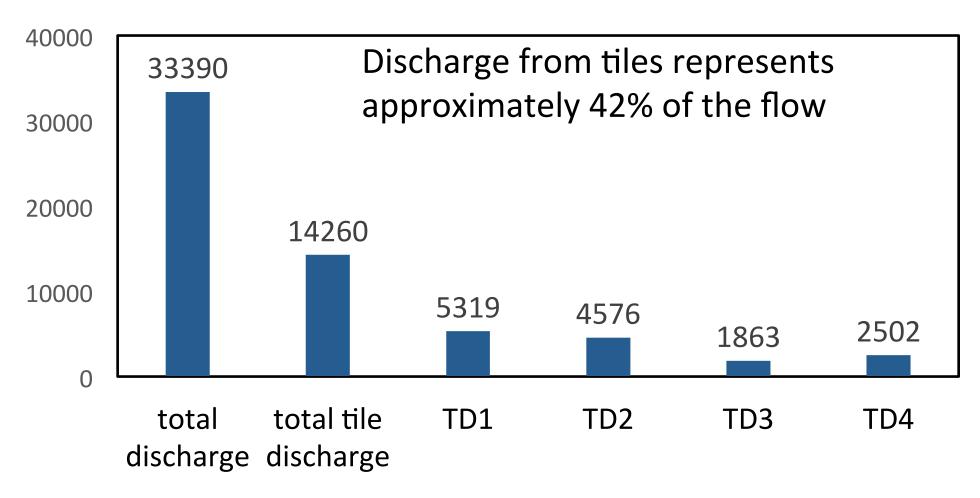
Surface Water Discharge: Storms vs. Harvest Flood



August Storm Event - Flow



Total Discharge from Bed vs Discharge from Tiles (cubic meters) 2014



Survey

- Have asked questions about your use of tiles
- Today's survey will be used to provide the 'end of project' information to compare to start.
- Two more workshops in the spring depth and installation

UMassAmherst The Commonwealth's Flagship Campus