Cornell Cooperative Extension South Central New York Dairy and Field Crops



Home About Program Events Specialists Blog Contact Us

tire site	
soil	→ a possible new technique to monitor soil compaction
A. Fay E South C	ible New Technique To Monitor Soil Compaction Jenson, Small Dairy Extension Educator isentral New York Dairy & Field Crops iany 27, 2022
	PUBLICATIONS Article EDITED DRAFT 1-24-22 - 1/27/2022 kd
	OSSIBLE NEW TECHNIQUE TO MONITOR SOIL COMPACTION
A No moni	ay Benson, Cornell Cooperative Extension of Cortland County ortheast Sustainable Agricultural Research and Extension (NESARE)-funded project conducted by Cornell educators has begun evaluating a possible new techniq toring and managing soil compaction specifically in pastures. This article provides a summary of that project; the results may have implications for future use in aging pastures and other types of production land.
Serv	anent pastures for livestocan have some of the healthiest soils due to the fact they provide the four principles described by the Natural Resources Conservation ice to achieve a healthy soil: Maximize Soil Cover, Maximize Living Roots Year-round, Maximize Plant and Animal Diversity, and Minimize Soil Disturbance. One w for some pastures is soil compaction,
(san	compaction reduces the spaces between soil particles causing the soil to become denser. Theoretically, the volume of the soil is 50% pore space, 45% mineral pa d, silt, clay), and 1-5% organic matter. When compacted, total pore space and the large pores (macro pores) are reduced, which has negative effects on soil biol- tions, water transmission, and root elongation.
com	pasture, once grazing season arrives, livestock go into the pastures no matter the weather. Whether cows, horses, or small ruminants, the weight of the animal pared to the size of the hoof can exert more compaction than a tractor. Further, plants that can live in compacted soils are not as productive due to shallow roots a not palatable to the livestock.
the p year	nanaging compaction over many years causes a very slow and damaging effect on the functions of the soil and the species that make up your grazing sward, red oroductivity of your pastures. What I learned from my three-study is that although compaction is unavoidable, a change in management will quickly remedy it. This NESARE-funded study revealed that soil compaction will dissipate within months if management changes and has provided a basis for developing those changes unce pasture productivity.
indic	penetrometer is a readily available tool to easily measure soil compaction. When pushed into the soil, the penetrometer measures the soil's resistance. Its meter ates the pounds per square inch (PSI) of resistance at the tip. One limitation of a penetrometer reading is that the resistance is highly affected by the soil's moistu is. A soil will have increasing resistance (or hardness) as a soil becomes drier. Therefore, one must consider a soil's moisture status when interpreting penetromet
the p	my interest in helping graziers monitor compaction in their pastures, I decided that it was best to use a side-by-side comparison with penetrometer readings from v asture vs. under the fenceline. Monitoring the compaction ratio between these two areas might be a useful tool to assess the effects of animal compaction and co atural soil type and changing soil moisture status. The ratio would monitor for any changes between an uncompacted area (fenceline) and the compacted area (p
or m	ided to develop a ratio representing the unique conditions of pastures where the soil is impacted by grazing animals but the pastures' fenceline is not impacted by achine-based compaction to determine if such a monitoring technique could be helpful. Monitoring with this Pasture Compaction Ratio (PCR) would look for any c een the optimum compaction area (fenceline) and the compacted area (pasture).
To te the a	Design: st my PCR hypothesis, I selected a 35-acre pasture continuously overgrazed by 40-60 beef animals. As expected in overgrazed pastures, there is increased traffi nimals as they get only small bites from the sward that consisted of mostly bluegrass, Dutch clover and other forbs. The increased traffic leads to increased comp to the declining productivity of the pasture, the animals in the trial pasture mostly relied on stored hay brought into the pasture.
See	Results and Discussion section of this report for changes made to the plot area as the project progressed.
Com	paction Measurement and PCR
	the support of NESARE funding, my study collected penetrometer measurements over two grazing seasons on eleven paddocks and their adjoining fencelines or w York State. The fenceline resistance reading was divided by the pasture resistance with the result a Pasture Compaction Ratio (PCR) for that day.
wors	nypothesis considered that even as the moisture changed, the change would happen equally between the two locations. What would change was if there was a ening or improvement in compaction between the two locations. The study applied two approaches to prove this hypothesis. The first approach was to take the re prometer readings and look for repeatability of the ratio as the moisture changed during the season.
dete Divid	v to Compute the Pasture Compaction Ratio (PCR) Using a Penetrometer collect five readings (lbs./sq. inch) of the top six inches of the pasture; these are average rmine Pasture Resistance. Divide the Pasture Resistance number by the average of five readings collected under the fenceline to determine Fenceline Resistance le the Fenceline Resistance number by the Pasture Resistance number to determine the Pasture Compaction Ratio (PCR). PCR = Fenceline Resistance/Pasture stance.
Res	ults and Discussion
ARE	THE FIRST APPROACH READINGS FIG 1 and 2?
even	first approach readings are shown in Figures 1 and 2. In the Paddock A and Paddock S graphs of pasture and fenceline measurements, and PCR ratio, you can s though the fenceline and pasture readings changed throughout the season the PCR remained fairly constant. There was enough variation, though, to require ma e measurements to assess a degree of repeatability.




Figure 1. Pasture (Past) and fenceline (Fence) penetrometer readings and the resulting Pasture Compaction Ratios (PCR) for the Paddock A study area.

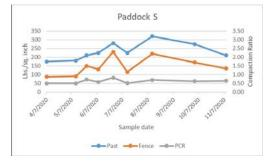


Figure 2. Pasture (Past) and fenceline (Fence) penetrometer readings and the resulting Pasture Compaction Ratios (PCR) for the Paddock S study area.

The second approach to testing the usefulness of the PCR was to change the management in a pasture and see if the PCR would monitor the change in compaction from the preceding management. To do this, I installed a ten-foot by ten-foot square enclosure within the previously selected 35-acre pasture that was continuously overgrazed by 40-60 beef animals. To mimic hay production within the enclosure, I cut the area to a four-inch height twice during the season. In 2019 and 2020, I took regular penetrometer readings of the enclosure and divided them into the fenceline readings to arrive at the enclosure's PCR. I continued to do the same for the pasture PCR.

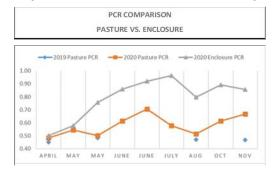


Figure 3. Comparison of Pasture Compaction Ratios (PCR) pasture vs. enclosure study areas in 2019 and 2020.

Discussion of the Graph

Each point on the graph above represents the ratio of the penetrometer readings for points in the pasture or enclosure and the fenceline. All readings were taken within a 30-foot circumference.

The Y axis shows the range of the PCRs. The highest point 1.0 would mean that the penetrometer reading for the pasture or enclosure, was equal to the fenceline for that date. A reading of 0.5 would mean that the penetrometer reading for the pasture or enclosure was two times the fenceline.

The X axis is the date of the penetrometer readings. There were fewer readings taken in 2019

Some of the interesting results shown in Figure 3 are as follow.

- The pasture PCRs for 2019 and 2020 are similar which would be expected since no management changes happened.
- The three PCR points in April of 2019 and 2020 were essentially the same. After May the enclosure's ratio increased and stayed elevated for the rest of the year. A rising ratio indicates less compaction and meant that the enclosure's soil resistance was moving closer to the fenceline's resistance.
- The separation of the two lines of PCR for the enclosure and pasture is an indication that the use of the PCR is capable of monitoring management changes. Switching the management within the enclosure to mimic hav production reduced the compaction of the soil. And the PCR was able to monitor how long it took to improve.
- I would have expected that the reduction in compaction in the enclosure would have shown up in April of 2020 due to frost and heaving of the soil. The reduction in
 compaction happening after the beginning of May indicates that possibly it occurred as a result of the pasture sward growing longer roots and/or the increase in soil
 temperature and biological activity causing the (aggregate) soil's air and water spaces to expand.
- I can't explain why the 2020 PCRs for pasture and enclosure deviate in August. Why did they both drop? It was suggested that the one measurement I failed to track
 was soil moisture. I assumed that moisture would change equally but if the pore spaces increase as the soil is less compacted that soil would have more water in those
 pores.

The reduction in compaction in the enclosure happened within a few months. What didn't change was the sward of bluegrass and other lower productivity species brought about by years of compaction in the pasture.

The fact that the shallow compaction caused by livestock will dissipate within months shows that properly managed grazing can maintain a healthy soil. The damage comes when compaction is left unchecked over many years with the result of lower productive grazing species entering the sward.

Project Outcome: Obviously, much more study is needed to better understand the usefulness of using a ratio between two soil management areas as a monitoring technique. This project provided a basis for more investigation into how quantifying and monitoring compaction over time can influence management decisions to improve pasture productivity. This project has raised more questions to be addressed before a PCR can be a reliable tool, but shows its promise for use to obtain monitoring data that can influence pasture management. Developing a way to monitor soil compaction with a readily available tool such as the penetrometer would provide a great advantage to graziers and potentially to other farmers and advisors who seek to improve the function and health of agricultural soils. Educational Outreach: Because soil compaction in pastures is unavoidable, Extension educators can offer the following immediate suggestions for reducing compaction on pasture and grazing lands:

- Graze mature swards. Benefits include deeper roots, longer rest periods, and denser bites so that the animal fills with fewer footsteps.
- Know the soil texture of your pastures. Soils high in sand and silt are more prone to compaction problems. Where these soils are, try to graze when soil is dry. A healthy texture would be equal amounts of sand. silt. and clav.
- Track your organic matter. Higher organic matter makes stronger soil aggregates or particles.
- · Vary the use of paddocks where possible, e.g., start your grazing in different paddocks each spring, and allow paddocks to be harvested for hay at times.

Pasture management resources include "Pasture Soil Compaction: Prevention and Remediation," online and downloadable at https://projects.sare.org/wp-content/uploads/compaction-Fact-Sheet-Final-1.pdf. A summary of this project has been distributed for use by agricultural media outlets.

Project Leader: Fay Benson is the NY Soil Health Trailer Coordinator, the education coordinator for the New York Dairy Grazing Apprenticeship Program, project manager of the NY Organic Dairy Initiative, and a small dairy support specialist with the six-county Cornell University South Central New York Dairy and Field Crops Team.

Cooperators: The following Cornell University and Cornell Cooperative Extension educators provided Input for this article: Joseph Amsili, Extension Associate/Soil Health

Program Coordinator, Kitty O Neil, Ph.D, Field Crops & Soils Specialist/Team Leader: North Country Regional Ag Team; Janice Degni, Field Crops & Soils Specialist/Team Leader: SCNY Dairy and Field Crops Team.

This material is based upon work supported by the National Institute of Food and Agriculture, U.S. Department of Agriculture, through the Northeast Sustainable Agriculture Research and Education program under subaward number LNE19-372.





Livestock





Grains

Announcements

Dairy

NYS Climate Action Council Draft Scoping Plan

The Climate Leadership and Community Protection Act (Climate Act) was signed into law in 2019 as one of the most ambitious climate laws in the world. The law created the Climate Action Council (the Council), which is tasked with developing a draft scoping plan that serves as an initial framework for how the State will reduce greenhouse gas emissions and achieve net-zero emissions, increase renewable energy usage, and ensure climate justice. On December 20, the Council voted to release the draft scoping plan for public comment. January 1, 2022 marks the beginning of a 120-day public comment period to receive feedback from the public as the Council works to develop and release a final scoping plan by the end of 2022. Read the Draft Scoping Plan [PDF] including the entire document with appendices. https://climate.ny.gov/Our-Climate-Act/Draft-Scoping-Plan

From Our Team to Yours: COVID-19 Resources for **Dairy Farmers**

The South Central NY Dairy and Field Crops Team has compiled a list of articles that we think may be useful to dairy producers and their service providers as we all navigate the COVID-19 situation. Please stay safe and reach out to our team if you have questions or need help finding information. We are here to help with tools and resources to support all of the normal day-to-day dairy and field crop management considerations, in addition to emerging topics related to COVID-19.

For the full list, click here: COVID-19 Resources for Dairy Farmers

Regional Team Operations During COVID-19 Click here for an operations update.

Dairy Acceleration Program Funds Available Funds available for the

- organization of financial records/benchmarking up to \$1,000
- continued business planning (for farms awarded in a previous year) up to \$2.500
- business planning up to \$5,000

Guidelines remain the same DAP covers 80% of the cost up to the value of the award and the farm is responsible for 20%. Visit https://prodairy.cals.cornell.edu/dairy-acceleration/

HEMP GROWER'S EXCHANGE BOARD

CCE Hemp Exchange Board On-Line

Dear Hemp Growers & Processors: Our exchange board has its first postings; plenty of interest in selling and purchasing. You can check it out at http://www.nyhempexchange.org/

*The NY Hemp Exchange Board is posted for your information and research purposes. Cornell Cooperative Extension does not endorse or recommend any product, service, individual, business or other entity. All "Hemp Exchanges" are posted at the discretion of CCE. "Hemp Exchanges" requests may be denied or removed at any time for any reason Maire Ullrich, MBA Agriculture Program Leader Eastern New York Horticulture Team - Vegetables Cornell University Cooperative Extension Orange County

2018 Drug Residue Prevention Manual

For more than 30 years, the U.S. dairy industry has focused educational efforts on the judicious use of antibiotics through the annual publication of a Best Practices Manual. The 2018 edition of the National Dairy FARM Program: Farmers Assuring Responsible Management? Milk and Dairy Beef Drug Residue Prevention Manual is the primary educational tool for dairy farm managers throughout the country on the judicious and responsible use of antibiotics, including avoidance of drug residues in milk and meat

The manual is a quick resource to review those antibiotics approved for dairy animals and can also be used as an educational tool and resource for farm managers as they develop on-farm best management practices necessary to avoid milk and meat residues. Visit the Manual and Form

Upcoming Events

Grazing

view calendar of events

DEC

Implementing Practical Genetics for the Commercial Dairy February 16, 2022

February 23, 2022 March 2, 2022 March 9, 2022 March 16, 2022 March 30, 2022

This webinar series will be presented by Dr. Heather Huson, Faculty, Dept. of Animal Science, Cornell University

Forages

Based on Dr. Huson's Applied Genetics course this program will give participants an understanding of how to use genetic information to reach their herd goals. An optional in-person session will provide an opportunity for hands on practice with genetic analysis tools.

Option for in-person workshop at the conclusion of webinar series; choice between one of two dates/locations. Must attend final webinar session (3/16) to attend in-person workshop

view details

Field Crop Weed Identification and Control Series 2022

February 2, 2022 February 16, 2022 February 23, 2022 March 2, 2022 March 9, 2022 March 16, 2022

view details

Dairy Support Services - VIRTUAL Spring Safety Meeting

March 15, 2022

Dairy Support Services Company Spring Safety Meeting

March 15, 2022 at 9:30am

There is no fee to attend virtually. You must register to receive the link to ioin.

This meeting is targeted at both experienced and new farm workers who are operating trucks and ag equipment while applying manure and harvesting crops. There will be CAFO training credits available for farms that need them. This meeting will be held live and in person, but a zoom option allowing remote viewing will be offered.

view details