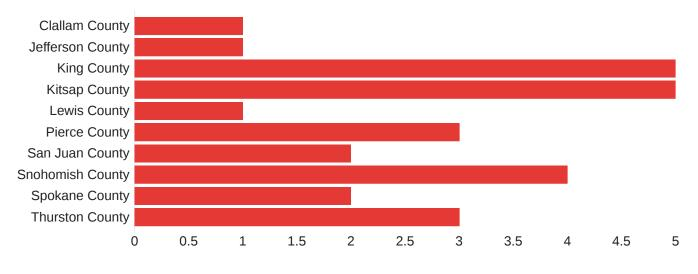
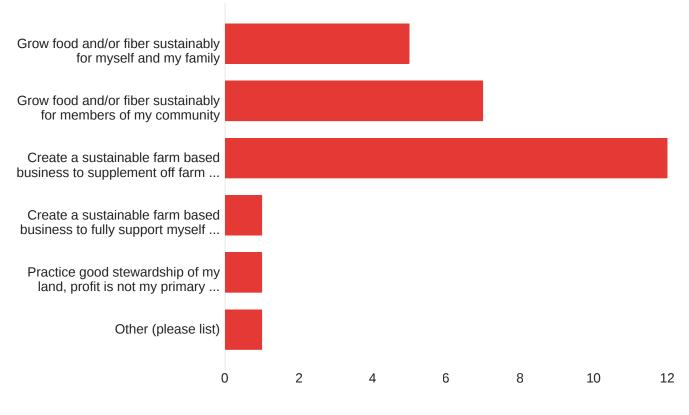
# 1 - County of RESIDENCE:



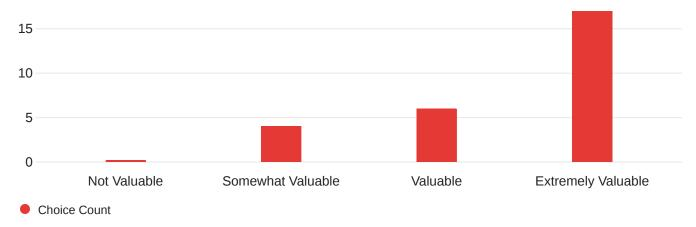
Choice Count

### 2. What is your primary farming goal?



Choice Count

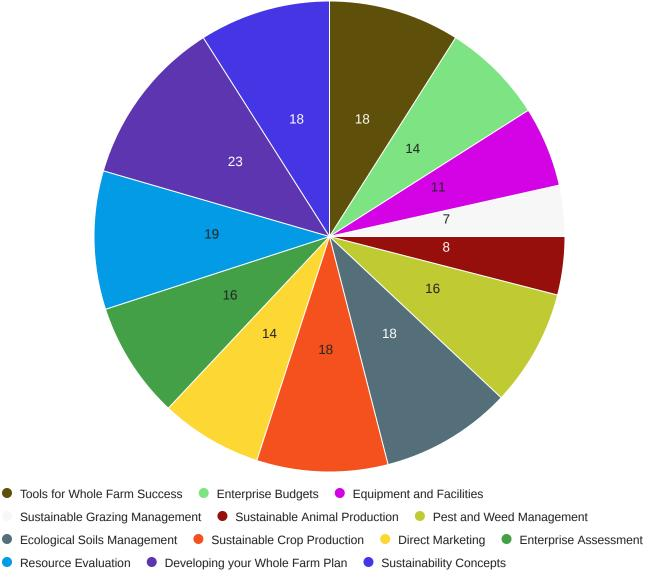
3. What was the overall value of this course in increasing your knowledge and/or skills in sustainable small farming and ranching?



## 4. Would you recommend this course to others?



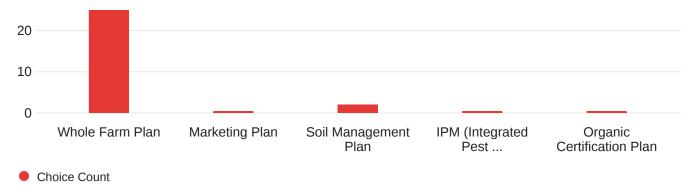
5. What topic areas addressed by this course do you feel were specifically beneficial to you and your needs? Choose all that apply.



# 5. AWARENESS & KNOWLEDGE INCREASE DUE TO COURSE

Field	Min	Max	Mean	Standard Deviation	Variance	Responses	Sum
Current issues and concerns facing small farmers and ranchers	1.00	4.00	3.19	0.86	0.74	27	86.00
Available farmers mentor, university, agency, and community resources	1.00	4.00	3.37	0.78	0.60	27	91.00
Sustainability Concepts and Whole Farm Planning	2.00	4.00	3.15	0.76	0.57	27	85.00
Evaluating Resources and Enterprise Assessment	2.00	4.00	3.19	0.72	0.52	27	86.00
Marketing and Business Strategies	1.00	4.00	2.74	0.80	0.64	27	74.00
Sustainable Farming Practices	1.00	4.00	2.93	0.86	0.74	27	79.00
Basics of Ecological Soil Management	1.00	4.00	3.00	0.82	0.67	27	81.00
Integrated Pest and Weed Management	1.00	4.00	2.92	0.80	0.63	25	73.00
Basics of Livestock and Poultry	1.00	4.00	2.85	0.86	0.75	26	74.00
Equipment and Facilities Considerations	1.00	4.00	2.96	0.79	0.63	27	80.00

6. INFLUENCE ON FUTURE ACTIONS: As a result of taking this course, which of the following items have you developed or improved?



## 7. How effective were the following METHODS in helping you learn

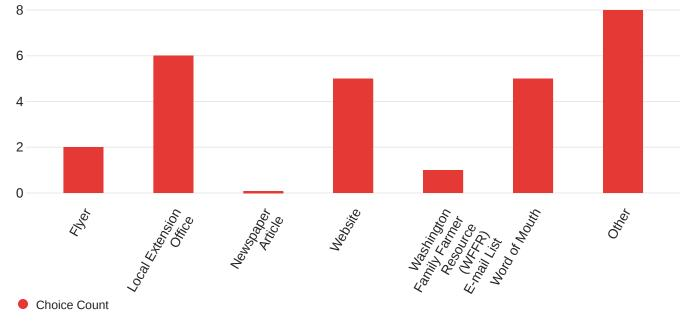
Field	Min	Max	Mean	Standard Deviation	Variance	Responses	Sum
Classroom & Lecture/Discussions	1.00	5.00	3.59	0.83	0.69	27	97.00
Guest Speakers	2.00	4.00	3.74	0.58	0.34	27	101.00
Small Group Discussions	1.00	4.00	2.78	0.96	0.91	27	75.00
Independent Readings/Work on Assignments	1.00	5.00	3.15	0.80	0.64	27	85.00
Farm Visits	1.00	5.00	4.26	1.14	1.30	27	115.00

#### 8. How effective were the following RESOURCES in helping you

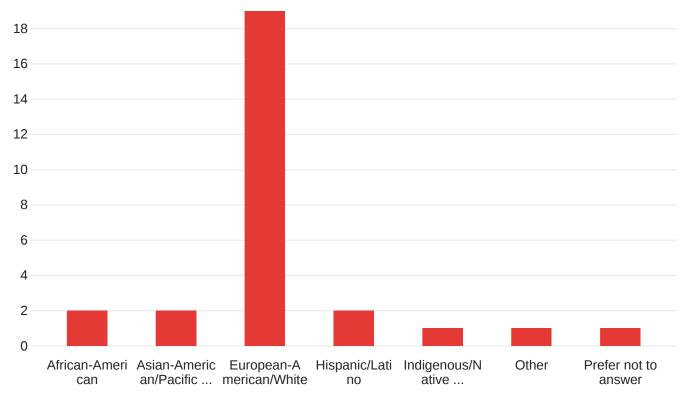
#### learn

Field	Min	Max	Mean	Standard Deviation	Variance	Responses	Sum
Instructor	1.00	4.00	3.41	0.78	0.61	27	92.00
Printed Materials	1.00	4.00	3.12	0.82	0.67	25	78.00
Electronic/Web Resources	2.00	4.00	3.37	0.62	0.38	27	91.00
Other students	1.00	4.00	2.59	0.87	0.76	27	70.00
Guest speakers	2.00	4.00	3.41	0.68	0.46	27	92.00

9. How did you find out about this course offering? If none of these apply, just leave blank. - Selected Choice



10. What is your racial or ethnic background? Please select all that apply.



Choice Count